
# **Teaching Your Cat Simple Tricks: A Comprehensive Guide for Owners**



**Teaching Your Cat Simple Tricks: Storey's Country Wisdom Bulletin A-272 (Storey Country Wisdom** 

**Bulletin)** by Arden Moore

**★ ★ ★ ★ ★** 4 out of 5



Language : English
File size : 361 KB
Text-to-Speech : Enabled
Screen Reader : Supported
Enhanced typesetting : Enabled
Lending : Enabled
Print length : 35 pages



Cats are intelligent and playful creatures that can be trained to perform a variety of simple tricks. With patience, positive reinforcement, and a consistent approach, you can teach your cat to entertain you, impress your friends, and even help you with everyday tasks.

#### **Benefits of Training Your Cat**

There are many benefits to teaching your cat tricks, including:

- Strengthening the bond between you and your cat. Training requires communication and cooperation, which can help you build a stronger relationship with your furry friend.
- Providing mental and physical stimulation. Learning new tricks keeps your cat's mind active and provides an outlet for their energy.
- Addressing behavioral problems. Training can help correct unwanted behaviors, such as scratching furniture or jumping on counters, by providing an alternative and rewarding activity.
- Preparing your cat for emergencies. Some tricks, such as teaching your cat to come when called or to stay put, can be useful in emergency situations.

#### **Getting Started with Cat Training**

To get started with cat training, you will need a few basic supplies:

- Small, high-value treats that your cat loves, such as freeze-dried chicken or tuna.
- A clicker to mark the exact moment your cat performs the desired behavior.
- A quiet and calm training environment where you and your cat can focus on each other.

Once you have gathered your supplies, you are ready to begin training your cat.

#### **Basic Cat Commands**

The following are some of the most common and basic cat commands:

- Sit Hold a treat in front of your cat's nose and slowly move it over their head. As your cat follows the treat, their bottom will naturally lower into a sitting position.
- Stay Once your cat is sitting, hold out your hand palm forward and say "stay." Gradually increase the distance and time between you and your cat while they remain in the stay position.
- Come With your cat in a stay position, move away a few feet and call their name while holding out a treat. As soon as your cat starts to move towards you, click and give them the treat.
- Down Hold a treat in front of your cat's nose and slowly lower it towards the ground. As your cat follows the treat, their body will

naturally lower into a down position.

- Shake Hold a treat in your hand and make a fist. As your cat tries to get the treat, they will naturally shake their paw.
- Roll over Hold a treat behind your cat's head and slowly move it in a circular motion. As your cat follows the treat, their body will naturally roll over.

### **Positive Reinforcement and Clicker Training**

Positive reinforcement is the key to successful cat training. When your cat performs the desired behavior, reward them immediately with a treat and praise. This will help them associate the behavior with something positive and make them more likely to repeat it.

Clicker training is a great way to mark the exact moment your cat performs the desired behavior. When your cat does something you like, click the clicker and give them a treat. This will help them understand what they did to earn the treat and make it easier for them to learn new tricks.

#### **Troubleshooting Common Cat Training Problems**

If you are having trouble teaching your cat a trick, here are a few troubleshooting tips:

- Make sure you are using high-value treats that your cat loves. If the treats are not motivating enough, your cat will not be interested in learning.
- Be patient and consistent. Training takes time and repetition. Don't get discouraged if your cat doesn't learn a trick right away.

- Keep training sessions short and positive. Five to ten minutes of training per day is plenty. End each session on a positive note, even if your cat didn't quite get the trick.
- If you are struggling to teach your cat a particular trick, try
   breaking it down into smaller steps. This will make it easier for your cat to learn.
- Consider getting help from a professional cat trainer. A trainer can help you identify any problems with your training methods and provide you with additional tips.


### **Fun Party Tricks for Cats**

Once your cat has mastered the basics, you can start teaching them some fun party tricks, such as:

- Play dead Hold a treat in front of your cat's nose and slowly lower it towards the ground. As your cat follows the treat, their body will naturally lower into a play dead position.
- Dance Hold a treat in front of your cat's nose and move it around in different directions. As your cat follows the treat, they will naturally start to dance.
- Jump through a hoop Hold a hoop in front of your cat and lure them through it with a treat. Once your cat has jumped through the hoop, click and give them the treat.
- Fetch Throw a small toy or ball for your cat to fetch. When they bring it back to you, click and give them a treat.

 Sing - Hold a treat in front of your cat's nose and make a high-pitched sound. As your cat opens their mouth to get the treat, they will naturally start to sing.

Teaching your cat tricks is a fun and rewarding experience for both you and your furry friend. With patience, positive reinforcement, and a consistent approach, you can teach your cat a variety of simple tricks that will entertain you, impress your friends, and help you build a stronger bond with your beloved companion.



### **Teaching Your Cat Simple Tricks: Storey's Country Wisdom Bulletin A-272 (Storey Country Wisdom**

**Bulletin)** by Arden Moore

★★★★ 4 out of 5

Language : English

File size : 361 KB

Text-to-Speech : Enabled


Screen Reader : Supported

Enhanced typesetting : Enabled

Lending : Enabled

Print length : 35 pages





## Unlocking the Power of Celebrity Branding: A Comprehensive Guide by Nick Nanton

In the ever-evolving marketing landscape, celebrity branding has emerged as a potent force, captivating audiences and driving brand success. From...



### The Legendary Riggins Brothers: Play-by-Play of a Football Dynasty

The Unforgettable Trio: The Impact of the Riggins Brothers on Football The Riggins brothers, Lorenzo "Zo" and Thomas "Tom," are revered as icons in the annals...