
# A Practical Approach to Crafting the Music You Envision

Music has the power to move us in profound ways. It can make us laugh, cry, dance, and think. It can transport us to other worlds and connect us with others. If you're passionate about music, you may have dreamed of creating your own music someday. But where do you start? How do you turn your musical ideas into reality?



### The Matrix Manual for Guitar: A Practical Approach to the Music You Want to Make by Craig D. Hillis

★★★★★ 5 out of 5
Language : English
File size : 26628 KB
Print length : 146 pages
Screen Reader : Supported
Paperback : 116 pages

Dimensions : 6 x 0.29 x 9 inches

: 6.4 ounces

X-Ray for textbooks: Enabled

Item Weight



In this article, we'll provide a practical approach to help you create the music you want to make. We'll cover everything from finding your inspiration to recording and mixing your music.

#### **Finding Your Inspiration**

The first step to creating music is finding your inspiration. What kind of music do you love? What do you want your music to sound like? What do

you want to say with your music?

There are no right or wrong answers to these questions. The important thing is to find what inspires you and what you're passionate about.

Once you've found your inspiration, you can start to explore different musical ideas. Experiment with different sounds, rhythms, and melodies. See what comes naturally to you and what feels good.

#### **Writing Your Music**

Once you have some musical ideas, you can start to write your music. This can be done using a variety of methods, such as:

- Using a digital audio workstation (DAW)
- Using a MIDI keyboard
- Using a pen and paper

The best method for you will depend on your individual preferences and skills.

When writing your music, it's important to focus on the following elements:

- Melody: The main musical theme of your song.
- Harmony: The chords that support the melody.
- Rhythm: The beat and pulse of your song.
- Arrangement: The way the different elements of your song are put together.

It's also important to keep in mind the overall structure of your song. A typical song structure includes an , verse, chorus, and bridge.

#### **Recording Your Music**

Once you've written your music, you can start to record it. This can be done in a variety of ways, such as:

- Using a home recording studio
- Using a professional recording studio
- Using a mobile recording app

The best method for you will depend on your budget and your level of experience.

When recording your music, it's important to focus on the following:

- Getting a good sound: Use high-quality microphones and recording equipment.
- Playing in time and in tune: Practice your songs before recording them.
- Capturing the emotion of your music: Play with feeling and expression.

#### **Mixing Your Music**

Once you've recorded your music, you can start to mix it. This is the process of balancing the levels of the different tracks, adding effects, and creating a cohesive sound.

Mixing can be a complex process, but there are a few basic principles to keep in mind:

- Start with a good mix: Make sure your tracks are well-recorded and balanced before you start mixing.
- Use EQ to shape the sound of your tracks: Boost or cut certain frequencies to make them sound better together.
- Use compression to control the dynamics of your tracks: Reduce the volume of loud sounds and boost the volume of quiet sounds.
- Use effects to add depth and interest to your mix: Reverb, delay, and distortion are just a few of the effects you can use.

#### **Mastering Your Music**

Once you've mixed your music, you can master it. This is the final step in the recording process, and it involves making your music sound as good as possible on all playback systems.

Mastering can be a complex process, but there are a few basic principles to keep in mind:

- Make your music louder: But not too loud! You don't want to distort your music.
- Balance the levels of your tracks: Make sure all of your tracks are at the same level and that the overall mix is well-balanced.
- Add some final touches: You can use EQ, compression, and other effects to add some final touches to your mix.

#### **Promoting Your Music**

Once you've finished making your music, you need to promote it so that people can hear it.


There are a variety of ways to promote your music, such as:

- Online: Use social media, streaming platforms, and music blogs to get your music in front of people.
- Offline: Play live shows, perform at open mics, and network with other musicians.
- Paid promotion: Use paid advertising to reach a wider audience.

The best way to promote your music will depend on your goals and your resources.

Creating music can be a challenging but rewarding experience. By following these tips, you can increase your chances of success.

Remember, the most important thing is to have fun and express yourself through your music.




### The Matrix Manual for Guitar: A Practical Approach to the Music You Want to Make by Craig D. Hillis

★★★★★ 5 out of 5
Language : English
File size : 26628 KB
Print length : 146 pages
Screen Reader : Supported
Paperback : 116 pages
Item Weight : 6.4 ounces

Dimensions : 6 x 0.29 x 9 inches





## Unlocking the Power of Celebrity Branding: A Comprehensive Guide by Nick Nanton

In the ever-evolving marketing landscape, celebrity branding has emerged as a potent force, captivating audiences and driving brand success. From...



## The Legendary Riggins Brothers: Play-by-Play of a Football Dynasty

The Unforgettable Trio: The Impact of the Riggins Brothers on Football The Riggins brothers, Lorenzo "Zo" and Thomas "Tom," are revered as icons in the annals...